
CONNECTOR SOLUTIONS

Military Applications







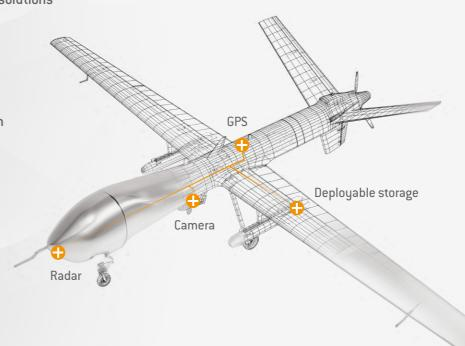


UNMANNED SYSTEMS: UAV / UGV / UAS

CUSTOMIZED CONNECTIVITY

- Rugged and reliable optical connectivity solutions
- Various locking systems
- Lightweight & space saving design
- High vibration and shock resistant
- Video and signal transmission
- Interference-free fiber optic transmission

Get your connector via ODU Express 15 day lead-time!



MILITARY VEHICLES

- Miniaturized 38999 type
- Shock and vibration resistant
- Ergonomic shape and rapid mate/demate capable
- 3 on 1 locking option
- MIL-STD-1472 and MIL-STD-810
- Field assembly capabilities
- IP6K9K with submersibility (20 m / up to 2 hrs)
- REACH & RoHS compliant
- Cable assembly integrated solutions

GPS, navigation and Blue

Force tracking equipment

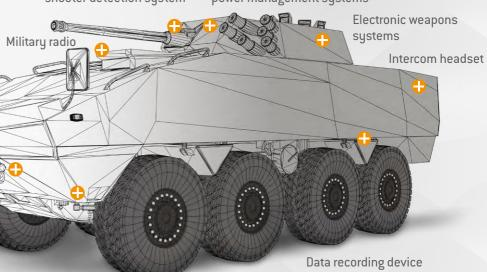
Intercom systems

Radio & electronics adapters

ODU
Product Finder
Configure your
connector
online!

Mobile surveillance IR & shooter detection system

Supplemental battery & power management systems



Counter radio electronics warefare systems

ODU MILITARY CONNECTORS

	Keying	Sizes	No. of possible mechanical keyings	Diameter plug (mm)	Max. cable diameter (mm)	Max. no. of contacts	Solder	Crimp	Print
ODU AMC® High-Density Break-Away	Pin	00		9.8	5.0	7			
 70 % weight and size reduction Cable assembly solutions USB[®] 3.2 Gen 1x1 + USB[®] 2.0 + 	and groove	0	4	12.8	7.0	16	•	_	•
HDMI° + Ethernet	8.22.2	1		14.8	8.5	27			
ODU AMC® High-Density Screw-Lock	Pin	00		9.8	5.0	7			
 High vibration resistance High-speed data transfer High contact density: 	and groove	0	4	12.8	7.0	16	•	-	•
2–27 contacts / 3 sizes	Біостс	1		15.2	8.0	27			
ODU AMC® Threaded • High shock and vibration resistance	Pin	1.5		17.5	8.5	19			
High-speed data transfer Interference-free data transmission 360 ° shielding	and groove	3	2	29.4	12.8	26	•	_	•
ODU AMC® Series T	р:	9		18.4 18.5	7.6	20			
 Miniturized 38999 connector Three locking types to 1 receptacle 	Pin and		4	21 24.2			•	•	•
 High vibration resistance Suitable for MIL 38999 backshells 	groove	12		24.9 26	14.6	22			







	IP Class in mated condition	IP Class in unmated condition	Shell material	RoHS compliant	Operating temperature range	Advanced plating technologies for corrosion resistance	Coax transmission	Rapid cable assembly manufacturing	USB [®] 3.2 Gen 1x1	USB® 2.0	HDMI [®]	Ethernet CAT 5 & 10 GBit Ethemet	DisplayPort [®]
ODU AMC [®] High-Density Break-Away	Up to IP6K9K	IP68	Brass	•	−51 °C (−60 °F) to +125 °C (+257 °F)	•	•	•	•	•	•	•	-
ODU AMC [®] High-Density Screw-Lock	Up to IP6K9K	IP68	Brass	•	−51 °C (−60 °F) to +125 °C (+257 °F)	•	•	•	•	•	•	•	-
ODU AMC® Threaded	Up to IP6K8	IP68	Aluminum	•	−51 °C (−60 °F) to +125 °C (+257 °F)	•	-	•	_	-	-	•	-
ODU AMC® Series T	Up to IP6K9K	IP68	Aluminum	•	–65 °C (−85 °F) to + 175 °C (+347 °F)	•	-	Backshell version & standard cable assemblies	-	-	•	•	•

ODU MILITARY CONNECTORS

	Keying	Sizes	No. of possible mechanical keyings	Diameter plug (mm)	Max. cable diameter (mm)	Max. no. of contacts	Solder	Crimp	Print
		0		14.0	5.5	10			
ODU AMC® Push-Pull	Pin	1		15.9	6.5	16			
• > 5,000 mating cycles	and	1.5	4	16.5	8.0	19	•	_	•
High-speed data technology	groove	2		19.6	10.0	26			
Quick and easy mating and locking		3 4.5		23.9 33.0	11.5 17.5	37 55			
		0		11.9	5.5	10			
ODU AMC® Break-Away									
• > 5,000 mating cycles	Pin and groove	1	4	13.9	6.5	16	•		
High-speed data technology		1.5		15.9	8.0	19		_	•
Quick and easy demating and locking		2		17.6	10.0	26			
		3		21.9	11.5	37			
ODU AMC® NP Current rating up to 5 A per contact > 2,000 mating cycles Break-away function	Pin and groove	6	11	12.4	6.65	7	•	_	•
ODU AMC® Easy-Clean	Pin	0		11.9	5.5	7			
Fast and easy cleaning Break-away function	and groove	1	4	13.9	6.5	16	•	-	•
 > 5,000 mating cycles Contact inserts with pogo pins 		1.5		15.9	8.0	19			

	IP class in mated condition	IP class in unmated condition	Shell material	RoHS compliant	Operating temperature range	Advanced plating technologies for corrosion resistance	Coax transmission	Rapid cable assembly manufacturing	USB® 3.2 Gen 1x1	USB® 2.0	НОМІ®	Ethernet CAT 5 & 10 GBit Ethernet	DisplayPort®
ODU AMC® Push-Pull	Up to IP6K9K	IP68	Aluminum	•	–51 °C (−60 °F) to +125 °C (+257 °F)	•	•	•	•	•	•	•	•
ODU AMC [®] Break-Away	Up to IP6K9K	IP68	Aluminum	•	−51 °C (−60 °F) to +125 °C (+257 °F)	•	•	•	•	•	•	•	•
ODU AMC® NP	IP68 20 meters for 2 hours	IP68 20 meters for 2 hours	Aluminum	•	-18 °C (-0.4 °F) to +71 °C (+159.8 °F)	•	•	•	-	•	-	-	-
ODU AMC® Easy-Clean	Up to IP6K9K	IP6K8	Aluminum	•	–51 °C (−60 °F) to +125 °C (+257 °F)	•	•	•	-	-	-	-	-

ODU FIBER OPTIC

EXPANDED BEAM PERFORMANCE

is an advanced fiber optic solution available in a variety of connector series to meet the full range of application requirements.

- Minimum maintenance necessary
- Durable contact technology
- Excellent optical performance under every condition







CONTACT TECHNOLOGY (EBP)

- 50,000 mating cycles
- No cleaning, only if necessary
- -65 °C to +105 °C
- Insertion loss*
 SM: < 0.35 dB (typical) / < 0.7 dB (max.)
 MM: < 0.15 dB (typical) / < 0.3 dB (max.)
- Return loss*
 SM: > 60 dB (typical) / ≥ 55 dB (min.)
 MM: > 45 dB (typical) / ≥ 35 dB (min.)

	ODU MEDI-SNAP®	Series T	Series K	White-Line / Silver-Line
Special feature	Light weight / non-magnetic	Ruggedized	Smallest footprint (OD 16.2 mm)	Automatic docking / Manual mating / Hybrid / Non-magnetic
Mating cycles	2,000	5,000	5,000	50,000
IP rating	IP64	IP6K9K	IP68	IP50 to IP67
Temperature	-40 °C to +85 °C DIN EN IEC 61300-2-47	-40 °C to +85 °C TIA/EIA-455-4C	-40 °C to +85 °C DIN EN IEC 61300-2-47	−40 °C to +85 °C DIN EN IEC 61300-2-47
Locking system	Push-Pull	Push-Pull / Threaded	Push-Pull	Spindle / Transverse / Lever
Housing material	Plastic	Metal	Metal	Metal / Plastic

^{*} Values are defined per contact side

SYSTEM SOLUTIONS

Even under environmental stress, the Expanded Beam Technology maintains high performance for up to 100,000 mating cycles while being easy to clean.

THE ODU FIBER OPTIC PORTFOLIO

also includes reliable physical contact and cost effective polymer optical-fiber system solutions, all available for circular and modular connectors.





- GOF (multimode / singlemode) and POF system solutions
- Fiber-only and hybrid systems
- High number of mating cycles
- Available as fully assembled solutions

MODULAR / RECTANGULAR TECHNOLOGY

Customizable hybrid interconnectivity solution

- Rapid turnaround for low volumes
- Tailor-made solution for your application including cable assembly
- + Fail-safe and reliable



ODU-MAC® White-Line

- High vibration resistance & manual mating
- > 100,000 mating cycles
- Self-cleaning contacts
- > 30 high-speed data inserts
- Low contact resistance
- Various locking options (e.g., snap-in, spindle, lever)
- EMC shielded housings on request



ODU-MAC® Blue-Line

- Easy one-handed operation
- Up to 70 signal contacts and power, coax, air, fluid, data rates
- > 5,000 mating cycles
- IP67
- Up to 6 mechanical keying options



ODU-MAC® Silver-Line

- Advanced docking
- High vibration resistance
- > 100,000 mating cycles
- Self-cleaning contacts
- > 30 different high-speed data inserts
- 7 docking frame options
- Suitable for blind mating

ELECTRICAL CONTACT TECHNOLOGY

ODU SPRINGTAC® Wigh mating queles

ODU LAMTAC®

Primary attribute	High temperature & current	High mating cycles
Contact technology	Lamella technology	Springwire technology
Contacting	19 lamella louvres with 2 contact points each (size Ø 6 mm)	44 wire springs (size Ø 6 mm)
Nominal current	115 A (size Ø 6 mm)	110 A (size Ø 6 mm)
Angular misalignment	± 1°	± 1°
Mating cycles	> 10,000	> 100,000
Temperature range standard version	-40 °C (-40 °F) to +150 °C (+302 °F)	-40 °C (-40 °F) to +125 °C (+257 °F)
Contact size*	from Ø 1.5 mm	from Ø 0.76 mm
Standard plating	Ag/Au	Ag/Au
Crimp termination	•	•
Screw termination	•	•
For busbars (through-hole design)	•	•

- Outstanding reliability and durability with up to 1 million mating cycles
- Current-carrying capacity of up to 2,400 amperes and more
- Robust and universal contact systems
- Stamping technology for customer-specific high volume solutions
- High vibration and shock resistance
- Low, stable contact resistance

Versatile contact technologies

^{*} Other sizes on request

CABLE ASSEMBLY SOLUTIONS





Printed on certified recycled paper.

All dimensions are in mm.

Some figures are for illustrative purposes only. Subject to change without notice. Errors and omissions excepted. We reserve the right to change our products and their technical specifications at any time in the interest of technical improvement. This publication supersedes all prior publications.

ODU MILITARY APPLICATIONS / B / 11/24 / EN

This publication is also available as a PDF file that can be downloaded from $\underline{www.odu-connectors.com}$